# adds value to business, work and life.

#### Hydrocarbon Exposures During Tank Gauging and Sampling Operations

Todd Jordan, MSPH, CIH Director, USDOL/OSHA Health Response Team

NORA Oil and Gas Sector Council Meeting March 19, 2015



Occupational Safety and Health Administration

# Acknowledgements

- OSHA Health Response Team
  - Phil Smith, PhD, CIH
  - Jedd Hill, MS
  - Stan Smith
- OSHA Salt Lake Technical Center
  - Daren Pearce, Chemist
- Region 8 OSHA Staff
  - Bismarck AO
  - Regional Office

# **OSHA Problem Solving Initiative (PSI)**

- Prevent injuries and illnesses and raise S&H awareness of oil employers in Oil and Gas
  - Manual Tank Gauging, Sampling, Fluid Transfer Operations
    - Hydrocarbon exposures compared to Short Term Exposure Limits (STEL), Ceilings (C), and Immediately Dangerous to Life and Health (IDLH)
    - O<sub>2</sub> deficiency
    - Combustible Vapors/Gas

# Light Hydrocarbon Exposures During Tank Gauging

- 9 Similar Cases (2010-2014)
- Non H<sub>2</sub>S Sites
- Many Workers found collapsed
- Others complaining of adverse health effects
- Common Circumstances
  - Found near tank openings
  - Collapsed on/near catwalk
  - Working alone
  - Limited PPE



# Light Hydrocarbon Exposures During Tank Gauging and Sampling

- Manual Gauging
- Sample Collection
- Gauging Tape/Reel/Stick



- Document production rates
- Assess load-out needs
- "Pumpers" gauge multiple locations throughout the day.





#### **Exposure Activities**



# Light Hydrocarbon Exposures During Tank Gauging

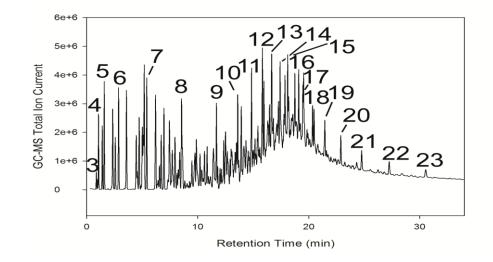
- Exposure Assessments
  - Non-traditional IH assessment methods
  - Grab Samples
  - PEAK, STEL, IDLH assessments
  - Real-time GC/MS Analysis





# Light Hydrocarbon Exposures During Tank Gauging

- Bulk Air Sample
  - Breathing Zone
- Benzene, Cyclohexane, Ethyl Benzene, Heptane, n-Hexane, Pentane, Toluene, Xylene, Propane, Butane



Substance	OSHA 8-hr TWA (ppm)	OSHA Ceiling (ppm)	OSHA Max Peak above Ceiling for 8-hr Shift (ppm)	NIOSH IDLH (ppm)	Cal/OSHA PEL (ppm)	NIOSH REL (ppm)	ACGIH® 2015 TLV® (ppm)
Benzene	10	25	50 (10 min)	500	1 5 (ST)	0.1 1 (ST)	0.5 2.5 (ST)
n-Butane	None	None	None	None {1,900 (10%LEL)}	800	800	1000 (ST)
Cyclohexane	300	None	None	1300 (10%LEL)	300	300	100
Heptane	500	None	None	750	400 500 (ST)	85 440 (ST, 15min)	400 500 (ST)
N-Hexane	500	None	None	1100 (10%LEL)	50	50	50
Pentane	1000	None	None	1500 (10%LEL)	1000	120 610 (C, 15min)	1000
Propane	1000	None	None	2100 (10%LEL)	1000	1000	Appx. F TLV Book
Toluene	200	300	500 (10 min)	500	10 150 (ST) 500 (C)	100 150 (ST)	20
Methylcyclohexane	500	None	None	1200 (10%LEL)	400	400	400



# Anesthetic Properties of Light Hydrocarbon Gases and Vapors

- Methane and ethane have anesthetic properties only when O<sub>2</sub> is diluted <18% (simple asphyxiants)</li>
- C<sub>3</sub> and higher hydrocarbons may induce anesthesia at lower concentrations (close to IDLH values for C<sub>3</sub> and C<sub>4</sub>)
  - Drummond, L. Light Hydrocarbon Gases: Narcotic, Asphixiant, or Flammable Hazard? Appl. Occup. Environ. Hyg. 8(2):120-125; 1993.
- Concentration needed to produce anesthesia decreases with carbon number: oil/air partition coefficient used to predict anesthetic potency (Meyer 1899, Overton 1901)
  - $CH_4 = 0.89$

$$- C_4 H_{10} = 17$$

$$- C_6 H_{14} = 87$$

#### **Phase 1 Sampling**





### Initial Solution for IDLH/Peak Sampling

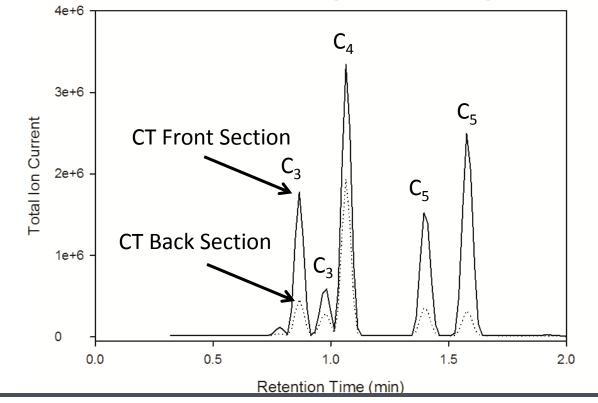
Collect breathing zone "grab" sample at time of greatest exposure potential



Stabilize VOC analytes on sorbent media for lab analysis using validated methods



#### **Laboratory Analysis**

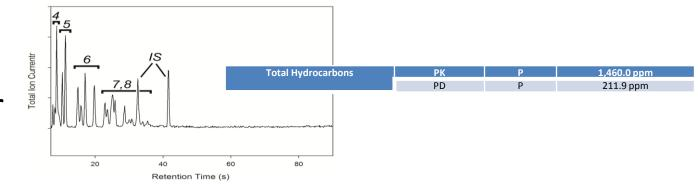


#### **Light Hydrocarbon Exposures**

#### During Tank Gauging

#### Bulk Samples

Analyte:	Code:	#TN1	#ОГВА	#SB4	#SB1
Toluene	2460	0.44%	0.41%	0.40%	0.28%
Methylcyclohexane	1740	1.72%	1.42%	1.52%	0.20%
Hexane	1380	1.81%	2.03%	1.33%	0.10%
3-Methylpentane	M337	0.53%	0.59%	0.39%	ND
Pentane	1990	1.52%	2.33%	0.87%	ND
Heptane	1371	1.93%	1.80%	1.79%	0.20%
2-Methylbutane	R228	0.72%	1.15%	0.37%	0.03%
Cyclohexane	0810	0.63%	0.60%	0.50%	0.12%
Benzene	0320	0.18%	0.24%	0.13%	0.04%
2-Methylpentane	M127	0.99%	1.14%	0.69%	ND



Personal Air
Sampling

#### Phase 1: Laboratory Analysis


Breathing zone grab samples from gauging, stabilized on sorbent tubes; breakthrough observed

Analyte	Concentration Range	Short-Duration Standard (or IDLH)
n-Pentane	9.6 – 623 ppm	1,500 ppm (IDLH)
2-Methylbutane	2.6 - 408	None
Benzene	1.6 - 4.0	50 (Z-2, Peak)
Cyclohexane	7.2 – 15.6	2,000 (IDLH)
Methyl cyclohexane	5.3 - 14.8	1,200 (IDLH)
n-Hexane	29.2 – 143	1,100 (IDLH)
n-Heptane	9.5 – 16.0	750 (IDLH)
<sup>A</sup> Total Hydrocarbons	212 – 1,460	None

<sup>A</sup> Does not include  $C_3$  and  $C_4$  hydrocarbons

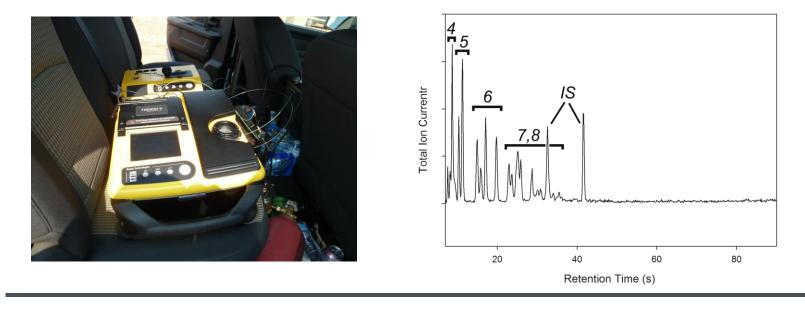
#### Phase 2: Breathing Zone and Area Grab Sampling Train





# **Field Analysis Data**

• To avoid the loss of light hydrocarbon gases, breathing zone samples were immediately collected onto a tri-bed needle trap for analysis by field-portable GC-MS



Area grab samples ~1' above hatch during gauging, only includes analytes measured >1,000 ppm; breakthrough observed

Analyte	Concentration (ppm)	IDLH (ppm)	Severity
Total Hydrocarbons – Plume 1, sum of	219,173	None	None
averages			
	179,303		
Total Hydrocarbons			
– Plume 2, sum of			
averages			

Area grab samples ~1' above hatch during gauging, only includes analytes

measured >1,000 ppm; breakthrough observed

Analyte	Concentration (ppm) (Average of 3 Replicate samples)	IDLH (ppm)	Severity
Propane – Plume 1 Propane – Plume 2	41,678± 12,041, RSD=28% Proportion of total hydrocarbons = 19% 44,232 ± 5,801, RSD=13% Proportion of total hydrocarbons = 25%	2,100	~20X
n-Butane – Plume 1 n-Butane – Plume 2	107,836 ± 11,891, RSD=11% Proportion of total hydrocarbons = 49% 91,050 ± 5,511, RSD=6.1% Proportion of total hydrocarbons = 51%	1,900*	~57X

\*Based on 10% of LEL

Area grab samples ~1' above hatch during gauging, only includes analytes

measured >1,000 ppm; breakthrough observed

Analyte	Concentration (ppm) (Average of 3 Replicate samples)	IDLH (ppm)	Severity	
n-Pentane– Plume 1 n-Pentane – Plume 2	35,816 ± 9,476, RSD=27% Proportion of total hydrocarbons = 16% 21,591 ± 5,526, RSD=26% Proportion of total hydrocarbons = 12%	1,500*	~24X	
2-Methylbutane – Plume 1	20,692 ± 2,918, RSD=14% Proportion of total hydrocarbons = 9%	1,400*	~15X	
2-Methylbutane – Plume 2	14,351 ± 2,426, RSD=17% Proportion of total hydrocarbons = 8%			
*Based on 10% of LEL				

Area grab samples ~1' above hatch during gauging, only includes analytes measured >1,000 ppm; breakthrough observed

Analyte	Concentration (ppm) (Average of 3 Replicate samples)	IDLH (ppm)	Severity
n-Hexane – Plume 1 n-Hexane– Plume 2	5,534 ± 2,185, RSD=39% Proportion of total hydrocarbons = 3% 3,594 ± 1,500, RSD=42% Proportion of total hydrocarbons = 2%	1,100*	~5X
2-Methylpentane – Plume 1	5,268 ± 1,482, RSD=28% Proportion of total hydrocarbons = 2%	1,200*	~4X
2-Methylpentane – Plume 2 *Based on 10% of LEL	3,083 ± 881, RSD=29% Proportion of total hydrocarbons = 2%		

Area grab samples ~1' above hatch during gauging, only includes analytes measured >1,000 ppm; breakthrough observed

Analyte	Concentration (ppm) (Average of 3 Replicate samples)	IDLH (ppm)	Severity
3-Methylpentane – Plume 1	2,348 ± 644, RSD=27% Proportion of total hydrocarbons = 1%	1,200*	~2X
3-Methylpentane – Plume 2	1,403 ± 376, RSD=27% Proportion of total hydrocarbons = 1%		

Area grab samples ~1' above hatch during gauging

Analyte	Concentration Range (ppm)	Short-Duration OSHA Regulatory Limit or IDLH (ppm)	Recommended Short-Duration Limit (ppm)
Benzene	122–452	50 (Z-2, Peak, 10 min)	1.0 (15 min, NIOSH)
Cyclohexane	335– 657	2,000 (IDLH)	None
Methyl cyclohexane	126 - 368	1,200 (IDLH)	None
n-Heptane	232 – 723	750 (IDLH)	440 (15 min, NIOSH)
Toluene	22 – 72	500 (Z-2, Peak, 10 min)	150 (15 min, NIOSH)

Breathing zone grab samples from gauging, stabilized on sorbent tubes ("unusual" workpractices observed when sampled: multiple hatches opened, workers upwind)

Analyte	Concentration Range (ppm)	Short-Duration OSHA Regulatory Limit or IDLH (ppm)	Recommended Short- Duration Limit (ppm)
Propane	ND – 150.0	2,100 (IDLH)	None
n-Butane	ND – 92.0	None {1,900 (10%LEL)}	1000
n-Pentane	ND – 65.6	1,500 (IDLH)	610
2-Methylbutane	ND – 34.0	None {1,400 (10%LEL)	None
n-Hexane	ND - 41.0	1,100 (IDLH)	None
2-Methylpentane	ND – 30.0	None	None
3-Methylpentane	ND – 20.0	None	None
Benzene	ND – 1.6	50 (Z-2, Peak, 10 min)	1.0 (NIOSH)
Cyclohexane	ND – 7.1	2,000 (IDLH)	None
Methyl cyclohexane	ND – 9.0	1,200 (IDLH)	None
n-Heptane	ND – 16.0	750 (IDLH)	440 (NIOSH)
Toluene	ND – 2.2	500 (Z-2, Peak, 10 min)	150 (NIOSH)


# **Oxygen Deficiency**

- Because O<sub>2</sub> represents only about 1/5 of the total volume of air, every 5% of a displacing gas reduces the [O<sub>2</sub>] by only 1%.
- 219,173 ppm total hydrocarbons ~ 22%
- 22%/5 = 4.4%
- [O<sub>2</sub>] = 20.9 4.4 = 16.5% (calculated <u>maximum</u> <u>value</u> as this only considers displacement by reported hydrocarbon results)

#### **Observations and Findings**

# Light Hydrocarbon Exposures During Tank Gauging

- Uncontrolled venting
- "Fluttering"
- Vapors easily escape tank headspace
- Worker exposures can reach IDLH





Photos: CDC/NIOSH

# Poor work practices routinely observed





#### **Configuration Matters**





# Vapor Emissions During Hatch Openings

Hatch closed

Hatch open





# Findings

- During interviews <u>all</u> employees described cases where chemical exposures caused lightheadedness and weakness of knees requiring the need to sit down and rest until symptoms disappeared.
  - Increased incidents when hatches are "fluttering" due to higher gas pressures

# Findings

- Did not observe any use of respiratory protection
  - Supplied-air respiratory available where H<sub>2</sub>S exposure is possible, although incorrect supply hose combinations were found(not NIOSHcertified when parts are substituted)
- Did not observe use of multi-gas meters for measuring LEL, O<sub>2</sub>
  - Occasional use of single gas H<sub>2</sub>S meters





# Findings

- Potential to exceed OELs and IDLH for hydrocarbons, particularly lighter hydrocarbons (C<sub>3</sub>-C<sub>6</sub>)
- Potential for O<sub>2</sub> deficient atmospheres
- Flammability hazards
  - Correct use of meters for vapor exposures and O<sub>2</sub> deficient atmospheres.

#### **Flammability Hazards**





- Conduct hazard communication training of workers
- Conduct hazard assessment to determine proper PPE, particularly respiratory protection
- Examine and implement engineering controls
- Develop administrative and work practice controls
  - SOPs for hatch opening to reduce exposures and potential for flash fires

- Conduct additional chemical exposure assessments of tank gauging, tank sampling and fluid transfer operations
  - Solo operations (drivers)
  - Pumpers (gauging multiple tanks)
  - Effects of environmental conditions (wind speed, wind direction, inversions, temperature, humidity)
- Examine potential correlation between hydrocarbon exposures and motor vehicle accidents (anesthetic/CNS effects)

- Conduct outreach to medical examiners and coroners on forensic testing for "suspect" cases
- Develop guidance on use, maintenance, and calibration of multi-gas meters for O<sub>2</sub> and LEL measurements
  - Infrared vs. electrocatalytic technology
  - Impacts of "high gas concentrations" on instrument performance (contamination and poisoning)
  - Impacts of anoxic environments
  - Sensitivity coefficient between calibration gas and measured gas

- Improve sampling and analytical methods to more accurately assess exposures
  - Solvent desorption based methods problematic for gas analytes
  - Thermal desorption based methods preferred
  - Collection of "instantaneous" samples for accurate assessment against STEL and C exposure limits



#### **Questions**?

Todd Jordan, MSPH, CIH OSHA Health Response Team jordan.todd@dol.gov

801-233-4916

# adds value to business, work and life.